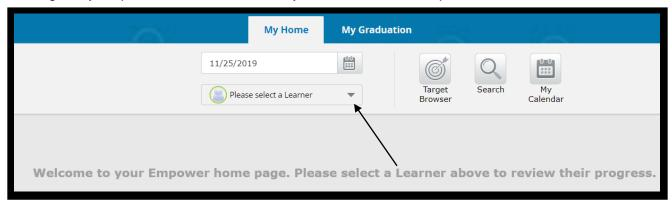

## **Accessing the Student Homepage**

- The student homepage allows you to see real time scores for your child in each content area with the ability to drill down into individual assessment scores on learning targets/standards.
- Log into your parent account and select your child from the drop-down box.



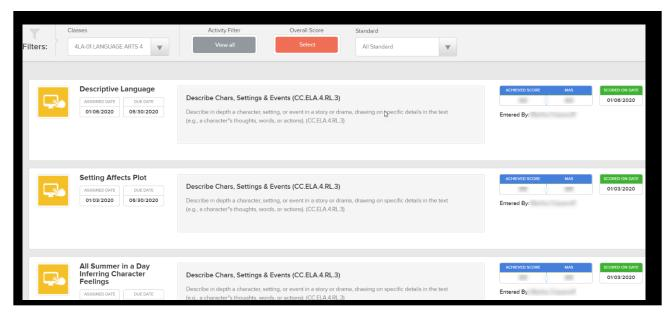
- The student's courses/classes will appear with a notification badge on the "Class Log" icon to signify new scores since last login; click on the icon to view.



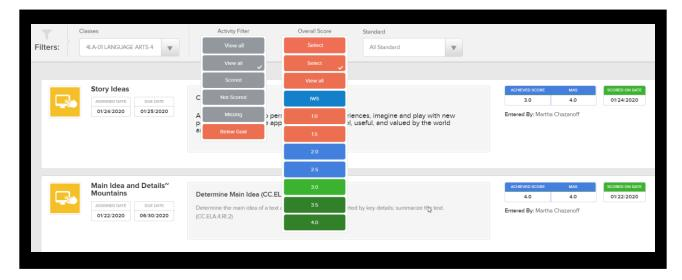
- Click on "View all" to see all activities.




 Once you click on "View all" you will see a list of all activity scores for that class by assignment, in order of date scored, with most recent at the top.



 You can click the filters at the top to view only assignments and standards with certain scores and scoring statuses.



- Back on the student homepage, click on the "+" icon to expand the class and see what is "up next" in the class for your student.



- You can click on each icon to view details on the content and learning target/standard being assessed in that particular body of work. Click the "-" to collapse the section.

