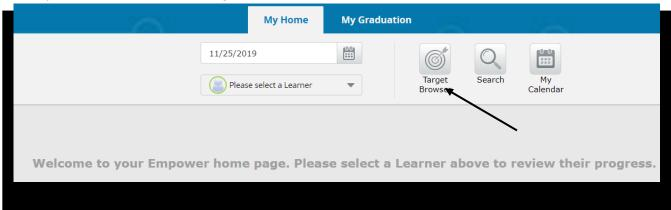
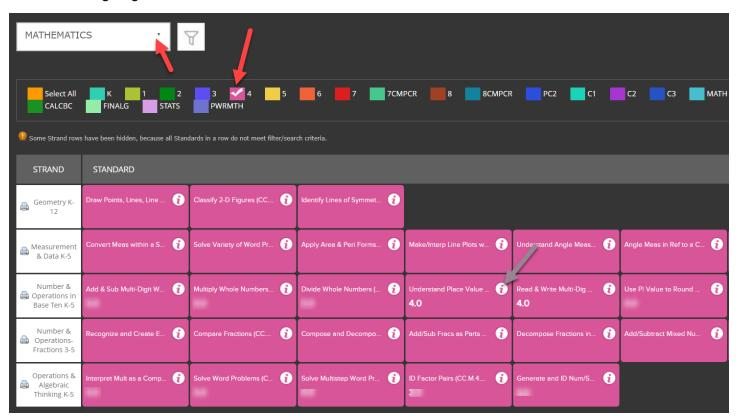
Target Browser Navigation

- The Target Browser allows you to see every learning target/standard that your student is working on for each content area or course. It also shows you current scores for your child in each learning target/standard where they have been assessed.
- Select your child and click on "Target Browser".

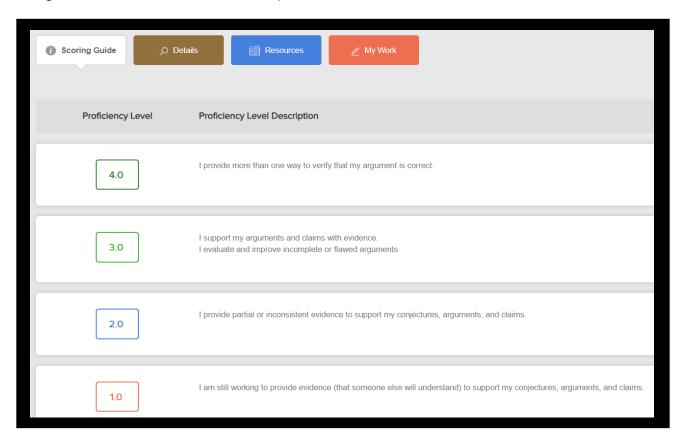


- Select Subject or Content area from the dropdown box and pick the course or grade level for your student. Scores will be visible in the lower left-hand corner of the learning target/standard. Click on the "i" icon on the learning target/standard to view information on the standard.



_

- After clicking the "i", the scoring guide appears first; this explains the criteria for each proficiency level for scoring. Click on "Details" to view a description of the standard.



- The "Resources" tab will list resources used, and "My Work" will provide scored and unscored evidences used in assessing that particular learning target/standard.

